Issue 2

## ORIGINAL PAPER

# Mammography screening in Greece: An exploratory survey of women's views, experiences and behaviours.

# Aikaterina Kaltsa, BSc, MScN, PhD, RN

Agia Sofia Children's Hospital, Goudi, Athens, Greece

### Karen Cox, BSc (Hons), PhD, RN, Onc. Cert, DipHE, DN, PGCHE

Pro-Vice-Chancellor and Professor of Cancer and Palliative Care, University of Nottingham, Nottingham, UK

### Aisha Holloway, BSc (Hons) Nursing, PhD, RGN, PGCHE

Post doctoral Research Fellow, Centre for Integrated Healthcare Research, School of Nursing, Midwifery, and Social Care, Edinburgh Napier University, Edinburgh, Scotland, UK

#### Athena Kalokerinou, BSc, PhD, RN

Associate Professor in Community Nursing, Department of Public Health, Faculty of Nursing, University of Athens, Greece

**Place where the work was carried out:** School of Nursing, B' Floor (South Block Link), Queen's Medical Centre, The University of Nottingham, Nottingham, NG7 2HA, UK

Corresponding Author: Kaltsa Aikaterina, Reppa 2, Papagou, 15669, Athens, Greece Mobile: 6938577214. E-mail address: kakaterina@hotmail.com

#### Abstract

Background: Internationally, breast cancer comprises 29% of all cancer incidences. In Greece, 1,500-1,800 women die annually from breast cancer out of the 4,000 who are affected. Only 5% are detected at an early disease stage through mammography screening.

Aim: This paper presents findings from a study exploring the factors that influence Greek women's mammography screening behaviour.

Methodology: Data were collected in Athens-Greece, during the period March-July 2008, from individuals who were members of six women's associations. One hundred and eighty six questionnaires were completed and 33 interviews were conducted from a sub-sample. This paper reports the findings from the questionnaire survey.

Results: Participants had a variety of demographic characteristics with 85% of them having attended mammography screening. Only 61% of them intended to continue in the future. The majority of women agreed with a number of factors which supported their decision to participate in regular mammography screening, such as doctors' encouragement and mammogram efficacy to detect breast cancer at an early stage, while anxiety was identified as a possible inhibitor to their participation.

Conclusion: Women's mammography screening behaviour and perceptions of mammography screening appeared to be positive in relation to their participation. However, the reasons as to why a large number of women indicated they were unlikely to go for mammography screening again is not known, and needs further investigation.

Key words: Mammography screening, women's behaviour, breast screening, early detection, breast cancer, factors.

#### Introduction

In Europe, breast cancer is the third largest cause of all cancer deaths (Ferlay et al.,

been a decrease in mortality rates associated with breast cancer (Mauri et al., 2009) which can be attributed to a number of interventions including early detection, better treatments 2007). However, in recent years there has and organized screening and follow-up

2012

programmes.In Greece, however, been developing breast cancer at an increasingly young age (Ioannidou-Mousaka, 2005).

Early detection of breast cancer could decrease mortality rates and avoid intensive therapies (such as mastectomy). Mammography screening has been established as the most effective screening procedure in detecting cancer (Kimberly and Hogan, 2003; Hoffken, 2001). The role of mammography screening is to detect tumours before they are clinically palpable, minimising the probability of diagnosing breast cancer at an advanced stage (Kimberly and Hogan, 2003). A substantial number of trials have been performed and have clearly shown that mammography screening reduces breast cancer mortality in women aged 50 to 74 years by approximately 26% (Heath, 2009; Savage, 2009; Hoffken, 2001; McCaul and Tulloch, 1999).

Despite the benefits of the mammography screening test, it would appear that some women in Greece abstain from breast screening on a regular basis and in particular from mammography screening. According to a study carried out in two of the largest gynaecological clinics in Athens, out of 1,067 cancer in the period 1980 to 2003, only in 40 cases, representing a mere 5% of these women, had the tumour been discovered at an through mammography (Keramopoullos et al., 2005). In a more recent study (Dimitrakaki et al., 2009) it was found that only 3.8% of Greek women aged 50 to 69 underwent mammography screening in the last three years. Kamposioras et al. (2008) identified that from 366 primary care physicians recruited from nine Greek provinces, only 37% of them practice mammography screening. In addition, Mauri et al. (2009) found that only 22.8% of the 7012 adults from 30 Hellenic areas had

the mammography screening in the last 2 years mortality rates due to breast cancer remain (Mauri et al., 2009). As a result, the decrease high (Mauri et al., 2009). Between 1,500 and in breast cancer mortality rates in Greece is 1,800 women die from breast cancer every smaller compared to the rest of Europe over year out of the 4,000 who develop the disease the last decade (Mauri et al., 2009; Levi et al., (Ioannidou-Mousaka, 2005). In addition, it 2007). Thus, in comparison to other member has been identified that Greek women have states of the European Union, the detection and diagnosis of breast cancer at an advanced stage in Greece is problematic. The factors influence women's mammography screening behaviour is therefore worthy of further investigation.

#### **Background**

# Factors which influence mammography

A variety of factors have been identified as responsible for women's abstinence from mammography screening in previous studies worldwide. Among these, fear of breast cancer diagnosis, poor interactions with physicians and the mammography screening procedure itself (such mammograms and discomfort) (Meissner et al., 2004: Nekhlyudov et al., 2003) were identified as inhibitors. Meissner et al. (2004), who provided an overview on the benefits and harms associated with screening before conducting interventions to promote the uptake of screening tests, emphasized women's complaints of painful mammograms and discomfort (Dilhuydy and Barreau, 1997), as a barrier to mammography screening participation. Nekhlyudov et al. (2003), who conducted 16 semi-structured, women who underwent surgery for breast in-depth telephone interviews, cited that denial of mammography utilization could be attributed to anxiety and fear of breast cancer diagnosis, as well as low-level of risk perceptions and worry. This can lead to lack of engagement with early detecting measures such as mammography screening (Meissner et al., 2004; Nekhlyudov et al., 2003).

> Other factors have been identified as facilitators to participating in mammography screening. In the study by Nekhlyudov et al. (2003) it was identified that newspapers, magazines, and television played an important role in motivating most of the participants to undergo mammography screening, and were viewed as an important source of information

regarding the benefits of mammograms, and breast cancer risk. In other discussion through in-depth interviews. studies, however, personal communication with health care providers and women was identified to be of greater importance in Participants relation to decisions concerning screening (McCaul and Tulloch, 1999; Clover et al., 1996). Physician's interventions produced higher mammography participation rates than either media or comprehensive community campaigns, by providing the opportunity for face-to-face information exchange and discussion (Clover et al., 1996).

Despite the variety of studies carried out in other European countries in the same field, the subject has only been superficially explored in Greece. Many of the studies are unable to be critiqued in relation to their reliability and validity due to a lack of clear and detailed description of their methodologies. Only a few academic studies (Trigoni et al., 2008; Giakimoba et al., 2003; Borgias et al., 1998) have investigated the factors that influence participation mammography screening in Greece. Doctors' influence was identified as one of the most important facilitators (Trigoni et al., 2008), while lack of information women had on breast cancer and its early detection was found to be the main inhibitor in relation to women's participation in mammography screening (Giakimoba et al., 2003; Borgias et al., 1998). Fear of cancer and being a long distance from the screening centre were also identified as barriers to participation in mammography screening (Trigoni et al., 2008). These studies are now almost 10 years old and there remains a limited understanding of the factors that influence such a screening behaviour in Greece.

#### Aim

The aim of the study was to explore the influence factors that mammography screening behaviour in Greece using a survey based approach and follow-up interviews with a sub set of women who participated in the survey. This paper presents the findings from the descriptive questionnaire-survey.

This aimed to establish women's behaviour and attitudes in relation to mammography

screening screening and to identify areas for further

Issue 2

#### Methodology

2012

The study sample was drawn from six Greek women's associations.

Only women's associations which were located in the city of Athens were approached, where many breast cancer centres and policlinics are located, in order to exclude the long distance from breast clinics, as a possible reason for women's abstinence from mammography screening. Initially, 10 associations were purposively selected out of the 120 electronically registered associations in Athens, from which 6 agreed to participate in the study.

Their main focuses varied and included: cultural (3), political (1), educational (1) and professional (1) characteristics.

Such a purposive selection based on their main interests and focus was made in order to maximize the variety of the sample's demographic characteristics, background. personalities (interests) and hopefully perceptions and experiences in relation to mammography screening.

Associations which focused on health issues and diseases, including cancer associations, were excluded in order to avoid a biased sample which may have been more educated about cancer and early detection of breast cancer.

A further reason for this exclusion was the different needs of these women in relation to routine breast screening.

Through meetings with the members of each women's association, a total number of 235 questionnaires were distributed.

One hundred and eighty six (186) women completed the survey, resulting in a response rate of 79% (see figure 1).

### **Data collection**

The data collection took place over a five month period. After obtaining the necessary permission from the associations' directors, a 2012

Issue 2

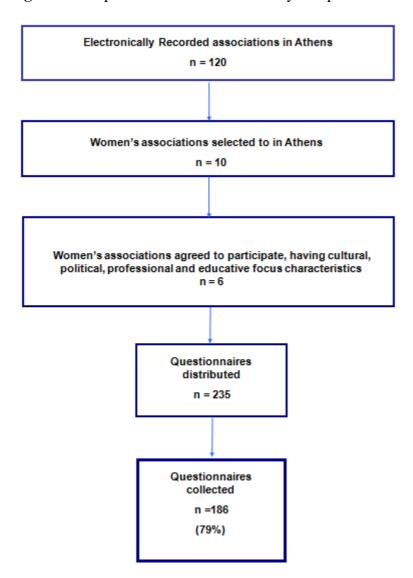
association together with a self-completion after questionnaire.

#### The survey tool

The questionnaire was designed to be selfcompleted in about 20 minutes, so that

brief description of the study was presented participants did not feel time-pressured. Most by the researcher to their members during one of the participants preferred to return the of their planned meetings. An information questionnaire to the researcher on the same sheet outlining the aim and procedures of the day of its distribution; those who did not study, as well as the researcher's background returned it directly placed their questionnaires and interest in the accomplishment of the in a locked box at the relevant association study was distributed to the members of each secretary's office, to be collected two weeks questionnaires' the distribution. Participants were reassured that their reports would be confidential and anonymous.

Figure 1: Sample recruitment for the survey's implementation



Issue 2

and 21 close-ended, multiple questions. the first section, distinguishing characteristics of the particular Data Analysis questionnaire included the demographic The Statistical Package for the Social characteristics of each participant.

These were women's age, marital status, descriptive of the questionnaire was influenced bythe demographic characteristics stages change element of Transtheoretical Model of behaviour change mammography (TTM) (Kelaher et al., 1999; Prochaska et al., descriptive statistical 1992b). In this section, women were asked to (Bowling and Embrahim, 2005). state their breast screening behaviour in the past, current period and in the future. In the Results third and last section of the questionnaire, the participants of the survey were asked their views on possible motivators and inhibitors in relation their participation to mammography screening that were identified in previous studies worldwide. All questions in the third section were drawn from a selection of questions included in previous quantitative research studies on similar themes (Wu and West, 2007; Maxwell et al., 2006; Palmer et al., 2005; Rakowski et al., 1997). At the end of the questionnaire, women were asked whether they would like to participate in a further individual interview about their experiences and views on mammography screening (not reported here). Before distributing any of the questionnaires, health care professionals such as nurse colleagues, gynaecologists, other medical professionals and women belonging to the age group of 40-70 years old were asked to provide feedback on the questionnaire as it developed, and consider whether questionnaire's content was consistent with the aim and the objectives of the study. Fifteen (15) questionnaires were distributed amongst this group of individuals. Their comments and corrections were focused on the way some of the questions were expressed, requesting greater clarity.

### **Ethical Considerations**

Ethical approval for this study was granted by the Medical School Ethics Committee of the University of Nottingham. Written permission was obtained from the directors of six

The questionnaire comprised of 3 sections women's associations who agreed for their choice members to be approached by the researcher.

2012

Sciences (SPSS) was used to analyse the data collected educational level, nationality and family questionnaires. Since the main goal of the history of breast cancer. The second section survey was to investigate Greek women's the perceptions and behaviours towards utilization. screening tests were used

### Women's demographic characteristics

The survey participants ranged in age from 40 to 70 years old. Sixty-three (33.9%) of them belonged to the age group 60-70, and 56 (30.1%) were between 50-59 years old. All women were of Greek nationality, 116 were married, 28 widows, 27 single and 14 divorced. Participants had an average to advanced educational level. The demographic characteristics of survey participants are shown in Table 1.

Regarding women's breast cancer family history, the majority (n = 143) stated that they did not have a breast cancer family history, 31 did, while 12 were not sure or they did not know. Five women had previously been treated for breast cancer.

#### Women's participation in regular mammography screening

The majority of women indicated that they participating in mammography were screening, with 85% (n= 158) stating that they had mammography screening in the past. However, only 61% (n= 113) of those who stated that they had mammography screening in the past indicated that they intended to repeat a mammography test in the next 2 years. Graphical representation of women's participation in and abstinence mammography screening is shown in Figures 2 and 3 respectively.

### Women's perceptions of mammography screening test

With regard to the findings of the third section of the questionnaire and women's

Issue 2

screening test are presented in table 3.

However, 68.8% (n = 128) of women agreed that having mammograms causes a lot of worry or anxiety about a possible detection of breast cancer.

**Table 1: Demographic characteristics** 

of the survey's participants					
	Participants				
	n = 186 (%)				
Age					
Under 40	16 (8.6)				
40-49	27 (14.5)				
50-59	56 (30.1)				
60-70	63 (33.9)				
Over 70	24 (12.9)				
Family Status					
Single	27 (14.5)				
Married	116 (62.4)				
Divorced	14 (7.5)				
Widow	28 (15.1)				
Missing <sup>*</sup>	1 (0.5)				
<b>Educational Level</b>					
Less than high school	12 (6.5)				
High school	64 (34.4)				
College	12 (6.5)				
University	72 (38.7)				
Master- PhD	25 (13.4)				
Missing <sup>*</sup>	1 (0.5)				
<b>Nationality</b>					
Greek	186 (100.0)				
Other	0 (0.0)				
<b>Breast Cancer Family</b>					
<u>History</u>					
Women who have	31 (16.7)				
Women who do not	143 (76.9)				
have					
Women who do not	12 (6.5)				
know/are not sure					

<sup>\*</sup>Missing value- unanswered question

2012

their decision to participate in regular participants in the survey had attended mammography screening. Such facilitators to mammography screening at least once in the mammography screening participation are past. This appears surprising given the data previously presented in the literature review, Similarly, the majority of the participants which alluded to low participation rates rejected most of the possible negative factors amongst Greek women (Dimitrakaki et al., that could lead to their abstinence from 2009; Mauri et al., 2009; Keramopoullos et mammography screening, with the exception al., 2005; Fyntanidou and Petropoulou, 2000). of anxiety. Such inhibitors to mammography The difference between the findings of this survey and those of the pre-mentioned studies may be due to the way of measuring women's frequency of having mammograms. In this survey, women's reports of mammography screening were in response to a question about whether they had ever had screening which may have only been on one occasion. It is not known whether their participation was on a regular basis. The fact that only 61% of them intended to have mammography screening in the future is probably a more accurate indication of their actual mammography screening behaviour.

Women's perceptions of mammography screening test and their mammography screening behaviour appeared to be positive in relation to their participation. However, there is a gap missing regarding the reasons behind why some women did not intend to continue their participation in the future.. Interestingly, the majority of participants in this survey agreed with most of the positive characteristics. experiences and factors associated with mammography screening practice. Similar to Mc Caul and Tulloch (1999), face to face consultations with health care providers was identified as an important influence towards women's participation in mammography screening. Trigoni et al (2008) also note that personal communication with doctors acted as a facilitator to adherence to mammography screening. Physician's interventions have previously been identified as of greater importance compared to other means of information (Clover et al., 1996). Women's average to advanced level of

knowledge identified in this survey could also be a reason for the high percentage of participants in mammography screening test..

Table 2: Possible motivators towards participation in mammography screening

	Agree	Disagree	Don't know	Total	Missing data*
	n (%)	n (%)	n (%)	n (%)	n (%)
Doctors' motivation/suggestion	164 (88.2)	10 (5.4)	7 (3.8)	181 (97.3)	5 (2.7)
Mammograms' capacity to identify very small lumps	166 (89.2)	4 (2.2)	13 (7)	183 (98.4)	3 (1.6)
Feeling of control over their health	150 (80.6)	13 (7)	21 (11.3)	184 (98.9)	2 (1.1)
Mammograms for also women with average risk	169 (90.9)	6 (3.2)	9 (4.8)	184 (98.9)	2 (1.1)

<sup>\*</sup>Did not answer

Table 3: Possible inhibitors towards participation in mammography screening test

	Agree n (%)	Disagree n (%)	Don't know n (%)	Total n (%)	Missing data* n (%)
Anxiety mammography screening test	128 (68.8)	37 (19.9)	19 (10.2)	184 (98.9)	2 (1.1)
Mammograms only if there is a breast problem/symptom	24 (12.9)	143 (76.9)	14 (7.5)	181 (97.3)	5 (2.7)
Embarrassment and uncomfortable feeling during mammograms	12 (6.5)	158 (84.9)	11 (5.9)	181 (97.3)	5 (2.7)
Pain during mammograms	6 (3.2)	158 (84.9)	18 (9.7)	182 (97.8)	4 (2.2)
Waiting time until get a mammogram	21 (11.3)	146 (78.5)	15 (8.1)	182 (97.8)	4 (2.2)
Cost of mammography screening	22 (11.8)	146 (78.5)	13 (7)	181 (97.3)	5 (2.7)
It is God's Will to develop cancer, so reason to early detect it n (%)	20 (10.8)	137 (73.7)	25 (13.4)	182 (97.8)	4 (2.2)

<sup>\*</sup>Did not answer

Figure 2: Women's participation in mammography screening

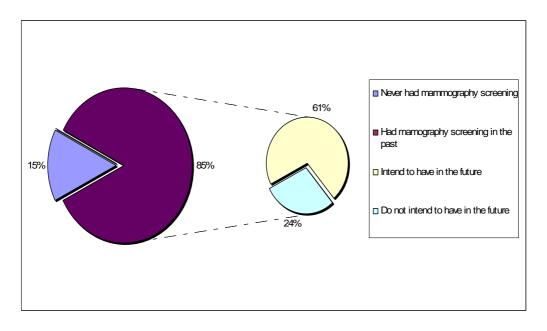
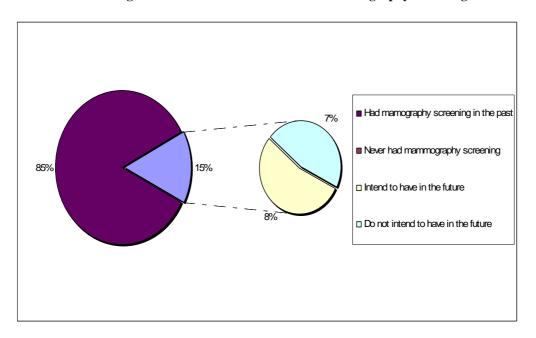


Figure 3: Women's abstinence from mammography screening



high socio-economic status have previously adhere or abstain from mammography been identified as facilitators in relation to screening in Greece is required. screening participation mammography (Meissner et al., 2004; McCaul and Tulloch, References

to mammography screening, while the majority of participants in this survey disagreed with the rest of the possible inhibitors. Nekhlyudov et al (2003) stated that Bowling, A., Embrahim, S., (2005). Handbook of denial of adhering to mammography screening test could be due to anxiety, and fear of cancer. Low level of risk perceptions Clover, K., Redman, S., Forbes, J., Sanson-Fisher, R., and worry as well as personal neglect could be further reasons responsible for abstinence from mammograms (Meissner et al., 2004; Nekhlyudov et al., 2003; McCaul and Dilhuydy, M.H., Barreau, B., (1997). The debate over Tulloch, 1999).

#### Conclusion

This paper sets out some of the behavioural characteristics together with some of the factors which appear to influence the decisions of Greek women to participate in mammography screening. Interestingly, there is a gap between the high percentage of women agreeing with the Fyntanidou, E., Petropoulou, M., (2000). We spend positive characteristics, experiences and factors associated with mammograms and the low percentage of women intending to participate in this test again. Since the majority of women disagreed with almost all of the negative factors that could lead to their abstinence from mammograms, it remains unknown why they did not intend to participate in this test again. Additionally, it is Hoffken, K., (2001). The European experience. J Clin unknown whether anxiety is the only reason for their abstinence from this test, as identified throughout this survey. question of whether there is any association between the influential factors and women's different mammography screening behaviour has not been answered yet. We know little about what individuals think about breast cancer and screening, and what influences Kelaher, M., Gillespie, A.G., Allotey, P., Manderson, their participation in routine mammograms and breast screening. Further in depth investigation regarding the factors that

High educational levels accompanied by a influence women towards their decision to

2012

- Anxiety was identified as a possible inhibitor Borgias, G., Konkouras, D., Tzorakoleftheriadis, E., Androulakis, I., (1998). Breast cancer stage 1 in Southwestern Greece: Ten-year results, concerns and prospects. Journal of Greek Medicine 73, 250 -253.
  - Health Research Methods: Investigation, Measurement and Analysis. Open University Press, Mc Graw - Hill House, Glasgow.
  - Callaghan, T., (1996). Two sequential randomized trials of community participation to recruit women for mammographic screening. Prev Med 25, 126-134.
  - mass mammography: is it beneficial for women? Eur J Radiol 24, 86-93.
  - Dimitrakaki, C., Boulamatsis, D., Mariolis, A., Kontodimopoulos, N., Niakas, D., Tountas, Y., (2009). Use of cancer screening services in Greece and associated social factors: results from the nation-wide Hellas Health I survey. Eur J Cancer Prev 18, 248-257.
  - Ferlay, J., Autier, P., Boniol, M., Heanue, M., Colombet, M., Boyle, P., (2007). Estimates of the cancer incidence and mortality in Europe in 2006. Ann Oncol 18, 581-592.
  - money, yet we have no services. Vima, p. A26.
  - Giakimoba, B., Roussos, G., Bombas, A., batalis, K., Abakian, I., Rapti, S., Drakou, A., Athanasiadis, A., Benizelos, M., (2003). Analysis of epidemiological data relating to breast cancer sufferers- Concerns over the implementation of preventive measures. 1st National Conference of Clinical Oncology, Athens,
  - Heath, I., (2009). Life and Death. It is not wrong to say no. BMJ 338, b2529.
  - Oncol 19, 112S-117S.
  - Ioannidou-Mousaka, L., (2005). Introduction. Journal of the Hellinic Mastological Society 1.
  - Kamposioras, K., Mauri, D., Alevizaki, P., Ferentinos, G., Karampoiki, V., Kouiroukidou, P., Zorba, E., Proiskos, A., Chasioti, D., Panou, C., Gkinosati, A., Chatziioannou, I., Aggelinas, G., Xilomenos, A., (2008). Cancer screening in Greece. Guideline awareness and prescription behavior among Hellenic physicians. Eur J Intern Med 19, 452-460.
  - L., Potts, H., Sheldrake, M., Young, M., (1999). The Transtheoretical Model and cervical screening: its application among culturally diverse communities in Queensland, Australia. Ethn Health 4, 259-276.

2012

Issue 2

- Keramopoullos, A., Louvrou, A., Ampela, K., Vourli, Nekhlyudov, L., Ross-Degnan, D., Fletcher, S.W., G., Baltas, D., Keramopoullos, D., Gaki, B., Dimitrakakis, K., Bebi, M., Bredakis, N., (2005). Diagnostic approach to women with breast cancer in Greece. Archives of Hellenic Medicine 22, 66 - 72.
- Kimberly, A., Hogan, M., (2003). The mammography debate: keeping current. Patient Care.
- Levi, F., Lucchini, F., Negri, E., La Vecchia, C., (2007). Continuing declines in cancer mortality in the Palmer, R.C., Fernandez, M.E., Tortolero-Luna, G., European Union. Ann Oncol 18, 593-595.
- Mauri, D., Valachis, A., Polyzos, N.P., Cortinovis, I., Karampoiki, V., Loukidou, E., Alevizaki, P., Kamposioras, K., Kouris, G., Alexandropoulou, P., Tsali, L., Panou, C., Stamatelopoulos, A., Lakiotis, V., Spiliopoulou, A., Terzoudi, A., Ioakimidou, A., Karathanasi, I., Bristianou, M., Casazza, G., Pavlidis, N., (2009). Screening practice and misplaced priorities. Clin Transl Oncol 11, 228-236.
- Maxwell, J., Onysko, J., Bancej, M., Nichol, M., Rakowski, W., (2006). The distribution and predictive validity of the stages of change for mammography adoption among Canadian women. Journal of Preventive Medicine 43, 171-177.
- McCaul, K.D., Tulloch, H.E., (1999). Cancer screening decisions. J Natl Cancer Inst Monogr, 52-58.
- Meissner, H.I., Smith, R.A., Rimer, B.K., Wilson, K.M., Rakowski, W., Vernon, S.W., Briss, P.A., (2004). Promoting cancer screening: Learning from experience. Cancer 101, 1107-1117.

- (2003). Beliefs and expectations of women under 50 years old regarding screening mammography: a qualitative study. J Gen Intern Med 18, 182-189.
- Prochaska, J.O., DiClemente, C.C., Norcross, J.C., (1992b). In search of how people change. Applications to addictive behaviors. Am Psychol 47, 1102-1114.
- Gonzales, A., Mullen, P.D., (2005). Correlates of mammography screening among Hispanic women living in lower Rio Grande Valley farmworker communities. Health Educ Behav 32, 488-503.
- Rakowski, W., Andersen, M.R., Stoddard, A.M., Urban, N., Rimer, B.K., Lane, D.S., Fox, S.A., Costanza, M.E., (1997). Confirmatory analysis of opinions regarding the pros and cons of mammography. Health Psychol 16, 433-441.
- Savage, L., (2009). Invitation or summons? UK debate surrounds messages about mammography. Journal of the National Cancer Institute 101, 912 - 913.
- Trigoni, M., Griffiths, F., Tsiftsis, D., Koumantakis, E., Green, E., Lionis, C., (2008). Mammography screening: views from women and primary care physicians in Crete. BMC Womens Health 8, 20.
- Wu, T.Y., West, B.T., (2007). Mammography stage of adoption and decision balance among Asian Indian and Filipino American women. Cancer Nurs 30, 390-398.